

Türkiye Economic Outlook

Garanti BBVA Research

March 2025

Key messages



GLOBAL ECONOMY Global growth is set to slow amid rising uncertainty and protectionism. While stronger momentum supports upward forecast revisions for the US and China, both are still expected to decelerate. In the Eurozone, growth prospects have worsened.



EMS

Fed will likely hold rates steady till 2H25. Both ECB and Bank of China are expected to ease stance further. On EM capital flows, we now have negative prospects for 2025 mostly on high volatility and still high US interest rates.



POLICIES IN TÜRKİYE

In Türkiye, cash spending evolution keeps the risks on expected public spending cuts to the down side. Despite increasing challenges, the CBRT communication signals optimism on inflation outlook, implying lower real rates than previously expected.



🦰 GROWTH

We have revised our 2025 GDP growth forecast to 3.5% (vs. 2.5%) on top of earlier and stronger than expected recovery as of 4Q24, which creates a positive carry-over impact for 2025 and a negative one to 2026 (revision to 4% vs. 4.5% prev.).



EXCHANGE RATE

We expect the CBRT to rely on a similarly strong real appreciation to last year and credit growth caps for longer (may be tighter except for SMEs). We now forecast 42 USDTRY by end 2025 (vs. 45.5 previously) and keep next years' forecasts the same.



INFLATION

We forecast 29% year-end inflation for 2025 and 20.5% for 2026 due to new inflation shocks (administrative prices and new CPI weights) and expectations of softer negative output gap with lower real rates (31.5% and 23% policy rate by end 2025 and 2026).



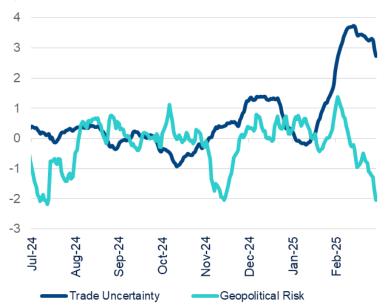
01

Global Economic Outlook & Forecasts

The policies of the new U.S. administration create significant uncertainty

US TRADE UNCERTAINTY AND GLOBAL GEOPOLITICAL RISK INDEXES (*)

(MEAN SINCE JAN/23 EQUALS TO 0; 28-DAY MOVING AVERAGE)



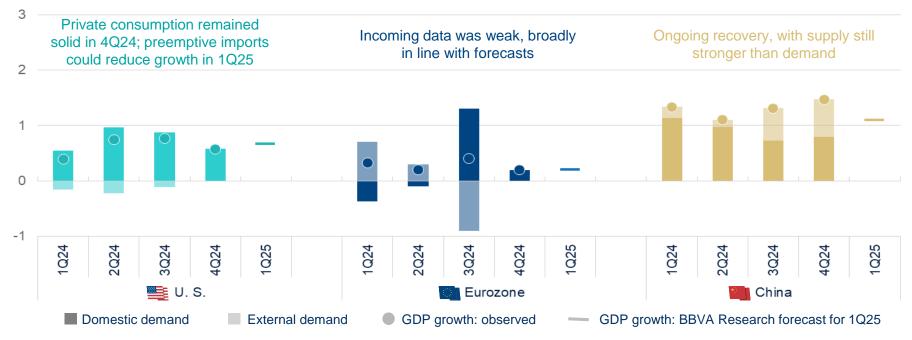
(*) Last available data: March 5th, 2025 Source: BBVA Research Geopolitics Monitor.

- Higher uncertainty on Trump's policies:
 - Trade: 20% tariffs on China, 25% on some Western allies (later delayed), 25% tax on steel and aluminum, etc., along with various threats of further protectionism measures
 - Other: policies to tighten immigration controls, promote fossil fuel production, cut public spending while favoring lower taxes, reduce US support for multilateral institutions, etc.
- Short-term geopolitical risk has eased lately on talks to end the war in Ukraine and Israel-Hamas truce, taking some pressure off energy prices.
- Still, geopolitics will remain a concern given latent US rivalry with China and the rising US tensions with Western allies, which are triggering a determined increase in defense spending in Europe.

Growth still has strong inertia: it remained robust in the US and China but was barely positive in the Eurozone by late 2024

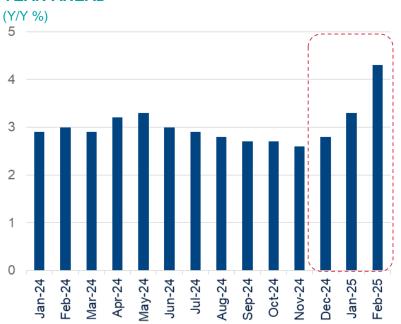
GDP: CONTRIBUTION OF DOMESTIC AND EXTERNAL DEMANDS TO GDP GROWTH

(GDP GROWTH: Q/Q%; CONTRIBUTIONS TO GDP GROWTH: PERCENTAGE POINTS)

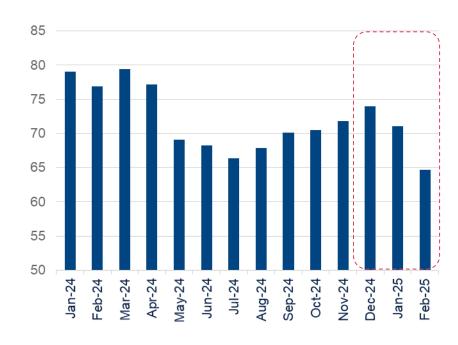


Despite the recent resilience of US growth, uncertainty already appears to be weighing on consumer confidence and inflation expectations

US CONSUMER INFLATION EXPECTATIONS: ONE YEAR AHEAD



US CONSUMER SENTIMENT (INDEX)

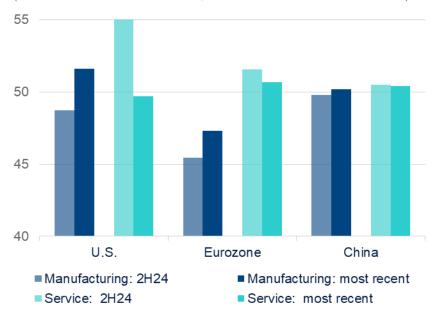


Source: BBVA Research based on data from Survey of Consumers, University of Michigan.

The recent slowdown in services and signs that manufacturing has bottomed out raise questions about the persistence of the post-pandemic growth model

PMI INDICATORS: 2H24 AVERAGE AND MOST RECENT DATA (*)

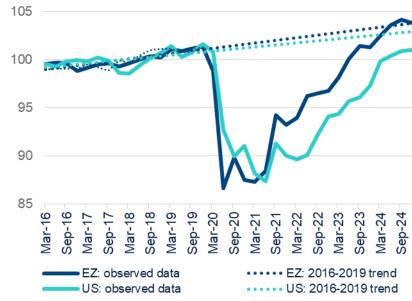
(MORE THAN 50: EXPANSION; LESS THAN 50: CONTRACTION)



(*) Most recent data: February 2025.
Source: BBVA Research based on data from Haver.

SERVICES/GOODS PRIVATE CONSUMPTION RATIO (*)

(INDEX: 2016-19 AVERAGE = 100; BASED ON NOMINAL VALUES)



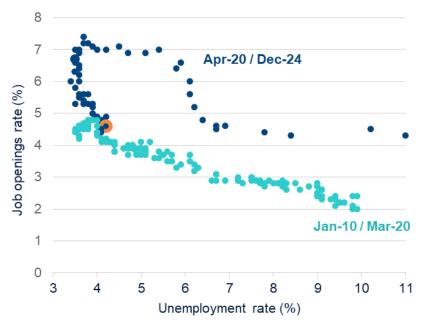
(*) 4Q24 data for the Eurozone is based on preliminary figures for Denmark, Germany, Spain, France, Netherlands and Slovenia.

Source: BBVA Research based on BEA and Eurostat data.

Labor markets remain resilient despite recent moderation: job openings have fallen sharply, but unemployment continues to be at low levels

US: BEVERIDGE CURVE (*)

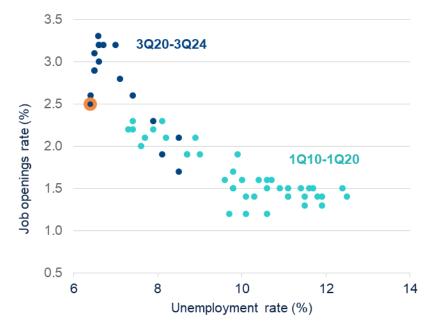
(MOST RECENT MONTHLY DATA HIGHLIGHTED IN ORANGE)



(*) Unemployment: share of labor force. Job openings: share of sum of employment and job openings. Source: BBVA Research based on data from FRED.

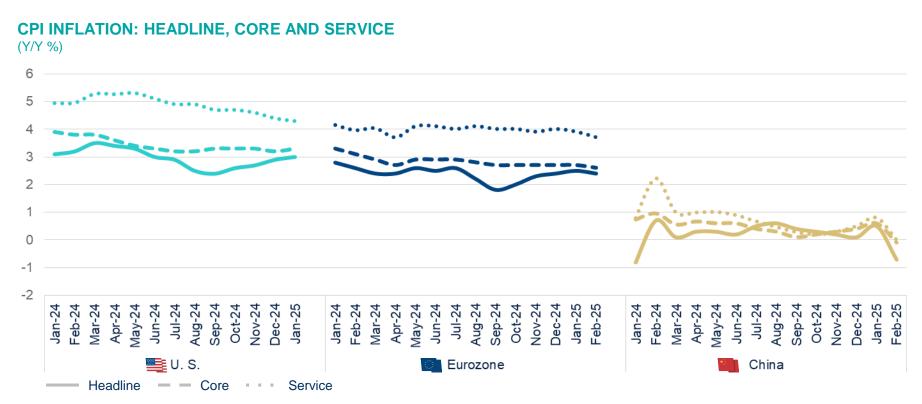
EUROZONE: BEVERIDGE CURVE (*)

(MOST RECENT QUARTERLY DATA HIGHLIGHTED IN ORANGE)



(*) Unemployment: share of labor force. Job openings: share of sum of employment and job openings. Source: BBVA Research based on data from Eurostat.

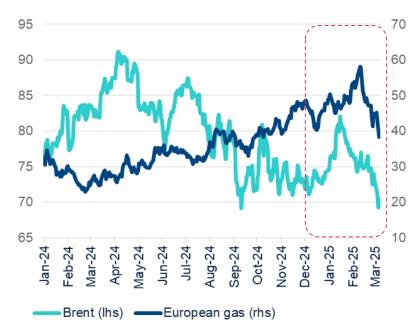
Inflation remains above target, particularly in the US but to a lesser extent also in the Eurozone, after having rebounded more than expected in recent months



Energy prices have eased on more positive supply prospects and recent geopolitical developments, but remain volatile; wages seem to have lost steam

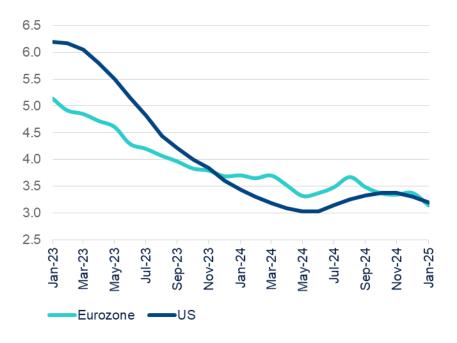
OIL AND GAS PRICES (*)

(OIL: USD PER BRENT BARREL; GAS: EURO /MWH)



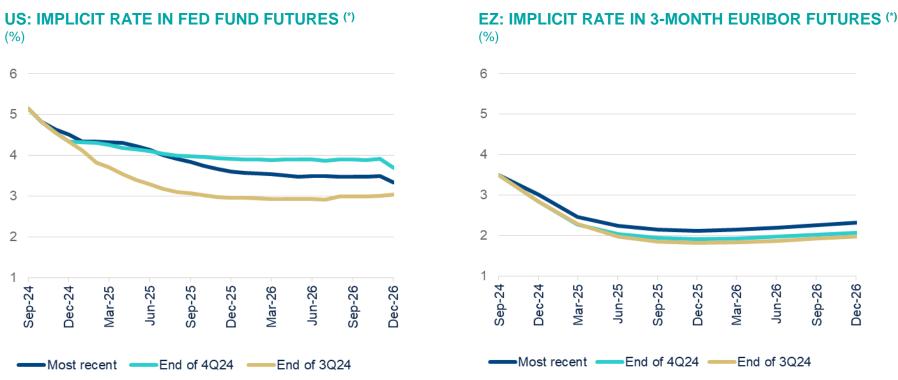
(*) Last available data: March 7th, 2025. Source: BBVA Research based on data from Hayer.

NOMINAL WAGES: INDEED WAGE TRACKER (Y/Y %, 3-MONTH MOVING AVERAGE)



Source: BBVA Research based on data from Indeed.

The Fed has held rates steady, signaling no rush for more cuts; the ECB has kept easing, but stressed that conditions are now meaningfully less restrictive



(*) Last available data: March 7th, 2025.

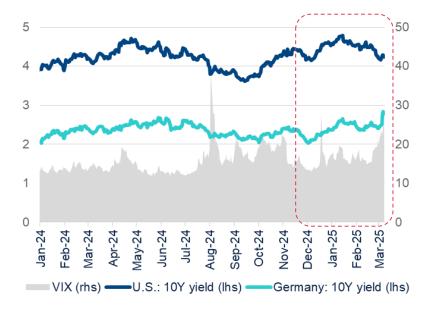
Source: BBVA Research based on data from Haver.

(*) Last available data: March 7th, 2025.

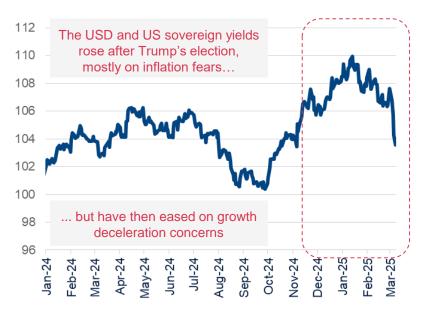
Source: BBVA Research based on data from Haver.

Financial volatility has risen as markets gauge the impact of evolving US policies; Europe's defense spending plans have driven Germany yields higher

SOVEREIGN YIELDS AND VOLATILITY (VIX) (*) (%)



US DOLLAR: DXY (*)
(INDEX)



(*) A lower DXY index represents a weaker US dollar. Last available data: March 7th, 2025. Source: BBVA Research based on data from Hayer

^(*) Last available data: March 7th, 2025.

The new US administration's erratic policies are set to bring major shifts, posing growing challenges to the global economy

BBVA RESEARCH BASELINE SCENARIO ON MAIN TRUMP POLICIES

TRADE POLICY	US tariffs are more than a negotiating tool. Working assumption: a 10% blanket tariff from 2Q25 and 60% tariffs on China from 2H25.
GEOPOLITICS	No changes in the current status quo; risks are tilted to the downside, although the eventual end of the war in Ukraine will have positive effects.
MIGRATION	No strong impact on labor markets; deportations will rise, but not sharply.
FISCAL POLICY	Deficits will be large, pressured by low taxes, despite some spending cuts.
monetary policy	The Fed will remain independent, but Trump's criticism may create noise.
DEREGULATION	No significant positive effects are being assumed.

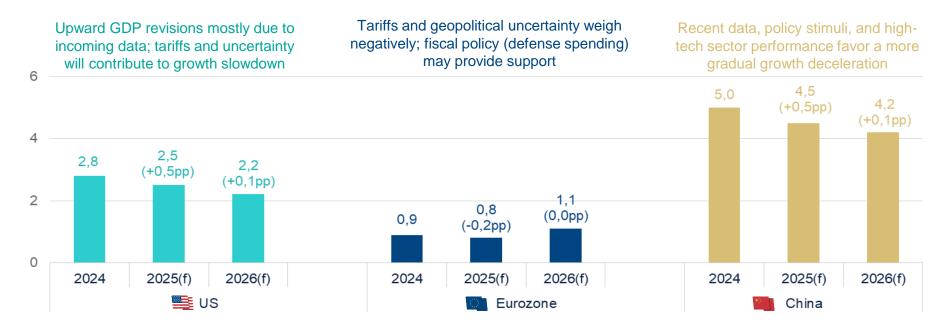
US tariffs are set to create negative supply and uncertainty shocks

	BASELINE SCENARIO	MAIN RISKS			
SHOCKS CREATED BY US POLICIES	Negative supply and uncertainty (demand) shocks	Very negative supply and uncertainty (demand) shocks			
US TARIFF LEVELS	Tariffs as a negotiation and policy tool (working assumption: 60% on China, 10% on other countries)	Tariffs mostly as a policy tool (25% or higher permanent tariffs on most important trade partners)			
TARIFF ESCALATION	Moderate	Large and dynamically unstable			
GROWTH	Significant	Very significant and potentially disruptive			
INFLATION	Upwards in the US, downwards elsewhere	Upwards if supply shock prevails; downwards if uncertainty shock dominates			

Growth is expected to lose momentum amid rising uncertainty and protectionism, despite positive incoming data in the U.S. and China

GDP GROWTH

(%, CHANGE WITH RESPECT TO PREVIOUS FORECAST IN PARENTHESES)



(f): forecast.

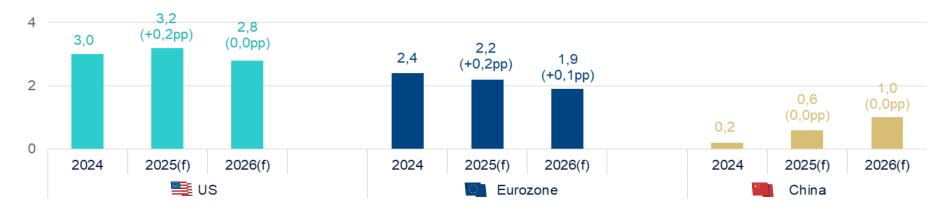
US inflation is set to rise further, partly due to tariffs, while in the Eurozone it will likely keep converging to target

HEADLINE CPI INFLATION

(Y/Y %, AVERAGE OF THE PERIOD, CHANGE WITH RESPECT TO PREVIOUS FORECAST IN PARENTHESES)

Tariffs will push domestic prices up; impacts will be partially offset by a strong dollar

Weaker demand effects will be offset by incoming data and higher than expected gas prices Inflation is expected to stay low despite recovery signs, increasing policy stimuli and a weak renminbi



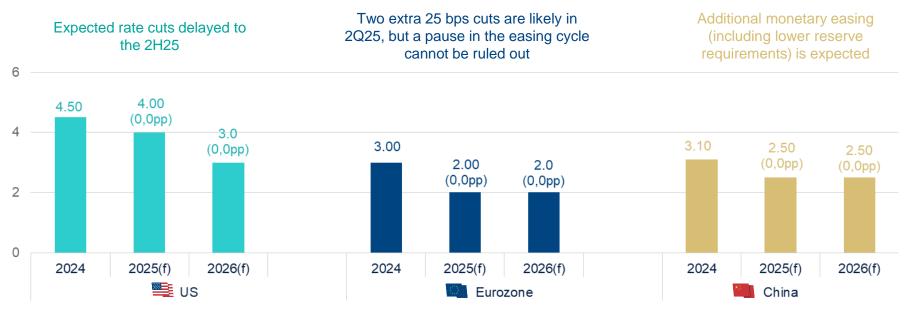
(f): forecast.

6

The Fed will hold rates steady before resuming cuts in 2H25; the ECB is preparing to end its easing cycle but extra reductions in 2Q25 are still likely

POLICY INTEREST RATES (*)

(%, END OF PERIOD, CHANGE WITH RESPECT TO PREVIOUS FORECAST IN PARENTHESES)



⁽f): forecast.

^(*) In the case of the Eurozone, interest rates of the deposit facility.

Risks continue to build up: US trade policies and the negative impact of persistent uncertainty are among the main threats to the global economy

Risk 3: strong demand (more likely than in 4Q24) fiscal policy (US tax cuts, China stimulus, EU defense **Risk 1: negative supply shocks** spending), service strength, manufacturing recovery (more likely than in 4Q24) US trade/migration policies, conflicts, weather shocks Base scenario Current **GDP GROWT** equilibrium Risk 4: positive supply shocks Risk 2: weak demand (more likely than in 4Q24) (more likely than in 3Q24) INFLATION lower commodity prices (pro-oil US policies, end raising uncertainty, structural challenges in of Ukraine war), productivity gains (pro-business Europe and China, US government spending cuts, US policies, AI), strong China supply stress in debt markets

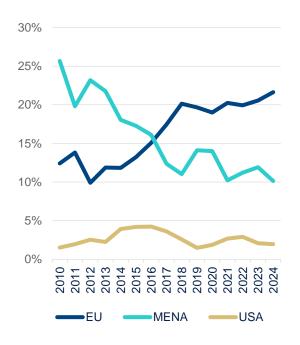
On risks related to trade tariffs, it seems to be manageable so far for Türkiye unless risks deepen further when Europe is largely affected

Top 20 Exporters to USA in Tariff Goods*	First Trump Presidency (2017-2020)	Biden Presidency (2021-2024)
Canada	19.82%	22.30%
China	17.68%	14.26%
Mexico	9.42%	11.71%
South Korea	4.37%	5.06%
Taiwan	4.55%	4.39%
Brazil	3.87%	4.18%
Germany	4.01%	3.57%
India	2.53%	3.50%
Japan	3.42%	2.75%
Vietnam	1.38%	2.13%
Italy	2.03%	1.95%
United Arab Emirates	1.83%	1.74%
Thailand	1.46%	1.68%
Turkey	1.17%	1.27%
Russia	3.54%	1.22%
United Kingdom	1.25%	1.16%
South Africa	1.33%	1.01%
Netherlands	0.95%	0.99%
Austria	0.95%	0.97%
France	1.12%	0.96%

TÜRKİYE'S EXPORTS TO US



SHARE IN TURKIYE'S EXPORTS OF TARIFF GOODS* (%)



Source: US Census Bureau, Turkstat, Garanti BBVA Research.

^{*}HS Codes of 72 (Iron and Steel), 73 (Articles of Iron or Steel) and 76 (Aluminum Particles Thereof).



02

Türkiye Economic Outlook & Forecasts

In Türkiye, CDS levels move in tandem with the peers. Efforts to keep a subdued nominal depreciation continue despite the recent weakening US dollar

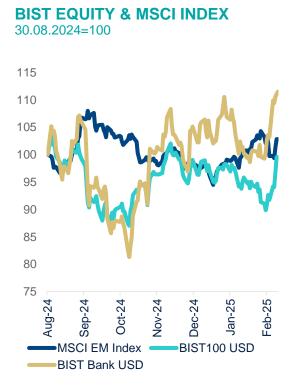






Source: Bloomberg & Garanti BBVA Research.

Positive surprise of February CPI resulted in a boost in banking stocks and some inflows to TL sovereign bonds in early March





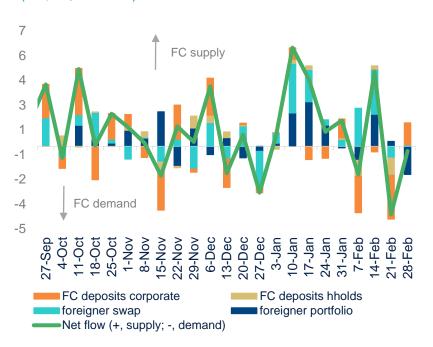


Source: Bloomberg & Garanti BBVA Research.

Foreigners remain alert due to uncertainties on inflation outlook, residents seem to start demanding foreign currency on top of mainly corporates

FOREIGN CURRENCY FLOWS

(US\$BN, WEEKLY)

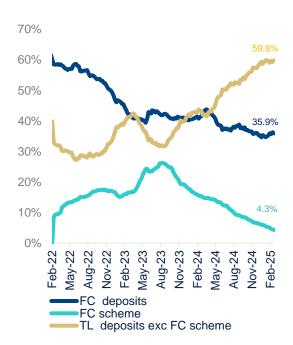


FC flows and Contibution to CBRT Reserves (bn USD)	2024	post local election in 2024	year to date 2025
foreigner swap flows	27.6	28.7	10.7
foreigner TL Bond flows	22.5	22.4	5.5
foreigner TL equity flows	-2.7	-3.0	0.2
households' FC deposit flows (+, dedollarization)	6.0	14.0	-1.4
corporates' FC deposit flows (+, dedollarization)	12.0	10.8	-3.5
contribution to CBRT reserves by data (a)	65.4	72.9	11.6
current account balance (b)	-10.0	-0.2	-7.5
CBRT net FX position exc gold price impact (c)	67.8	99.9	14.4
CBRT net FX position	78.0	107.0	18.4
gold price impact	10.3	7.1	4.0
residual as contribution from exporters & effective flows (c-a-b)	12.4	27.2	10.3

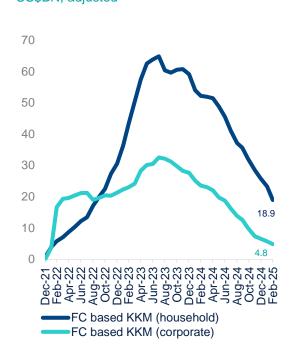
TL deposit share seems to stabilize at nearly 60%, which makes the CBRT feel more comfortable to allow a gradual pace of dollarization

BANKING SECTOR DEPOSITS

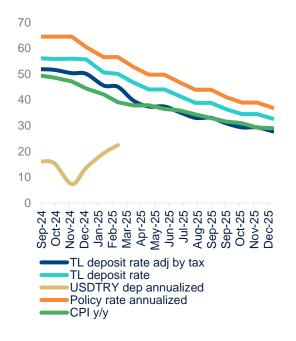
%, share in total



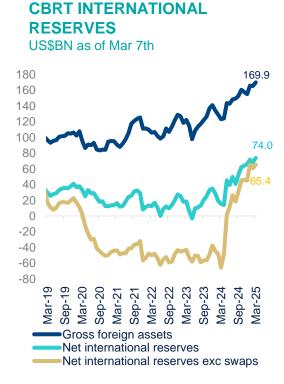
FC PROTECTED SCHEME (KKM) US\$BN, adjusted



TL DEPOSIT RATE vs. USDRY DEPRECIATION %



The pressure on the CBRT reserves stopped in March after the FC demand of late February. FC liquidity of the banking system is supported via reverse swaps





HIGH QUALITY LIQUID FOREIGN ASSETS (HQLA)* OF THE CBRT US\$BN, weekly



* HQLA refers to foreign currency reserves of the CBRT excluding IMF SDR and other central banks' swaps

Financial conditions have recently eased above the neutral level and credit growth has accelerated beyond the capped segments

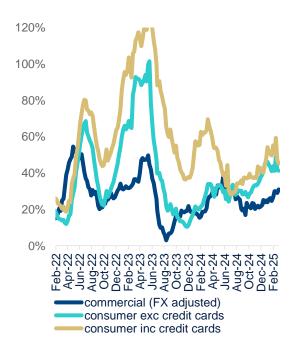
TOTAL CREDIT GROWTH (FX ADJ)

13 week annualized & annual



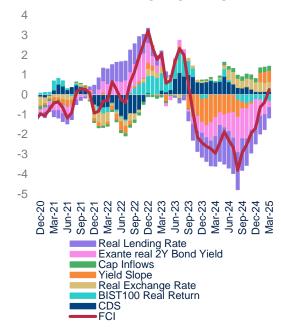
CREDIT GROWTH BY SEGMENTS

13 week annualized



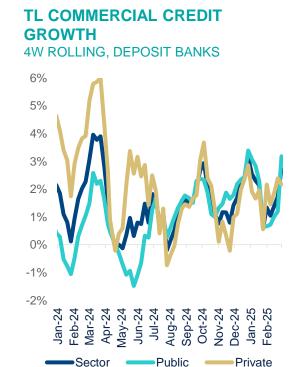
GARANTI BBVA FINANCIAL **CONDITIONS INDEX (FCI)**

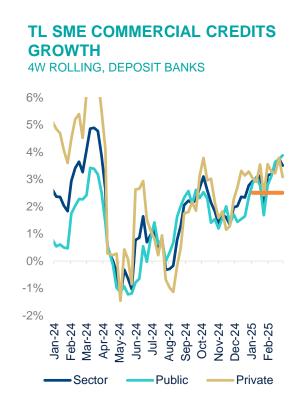
standardized, + easing, - tightening

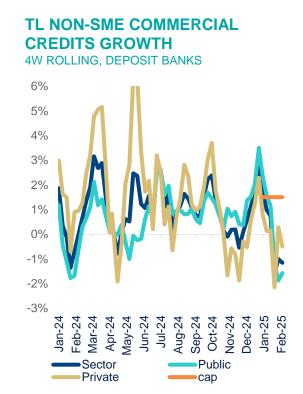


Source: BRSA & Garanti BBVA Research

The CBRT has restricted FC lending further as of late February. Following the CBRT's decision, TL SME lending has been positively differentiated

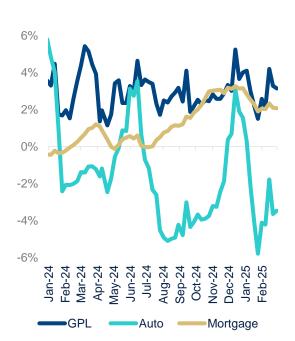


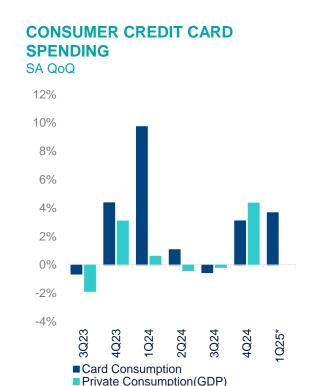




The continuing spending capacity of households seems to be kept as a social policy and feeds into an acceleration in private consumption

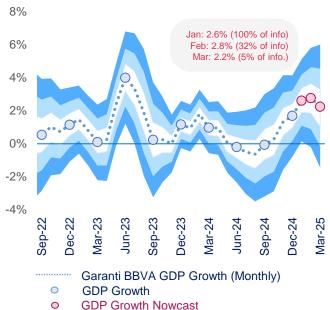
CONSUMER LENDING GROWTH 4W ROLLING, DEPOSIT BANKS





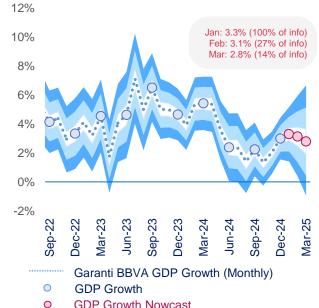


GARANTI BBVA MONTHLY GDP (QOQ, 3M MOVING AVERAGE)



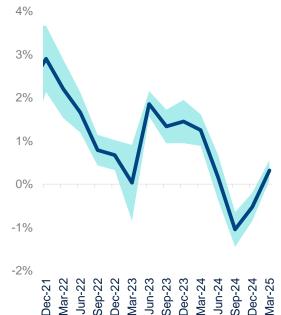
GARANTI BBVA MONTHLY GDP

(YOY, 3M MOVING AVERAGE)



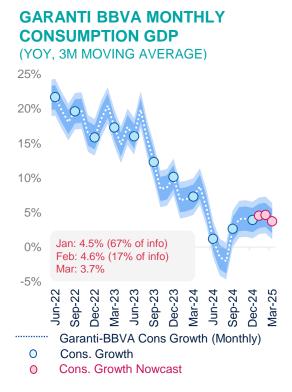
GARANTI BBVA OUTPUT GAP ESTIMATION

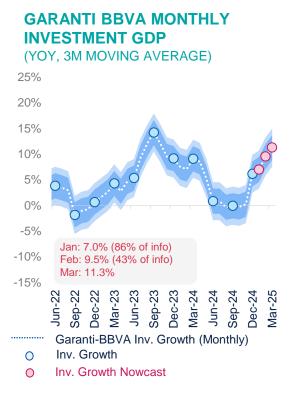
(% deviation from potential GDP)

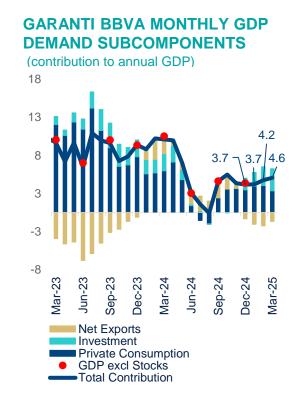


Source: TURKSTAT, CBRT & Garanti BBVA Research.

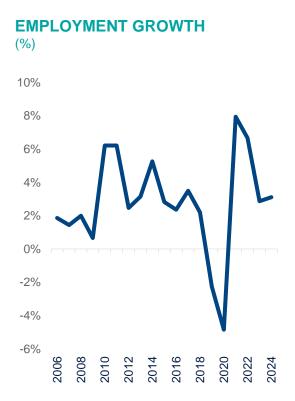
We nowcast a similar consumption growth and an acceleration in investment in 1Q25 annual GDP, while net exports could pull down growth further

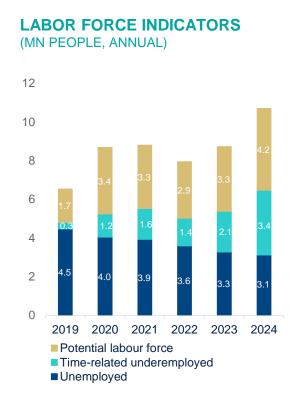


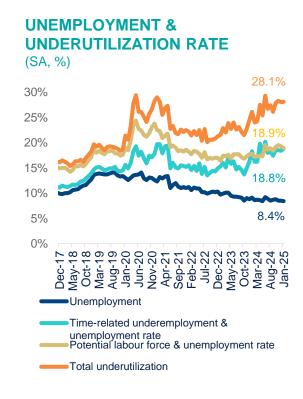




Employment growth so far keeps headline unemployment rate below its historical average, yet total underutilization reached as high as 11mn people

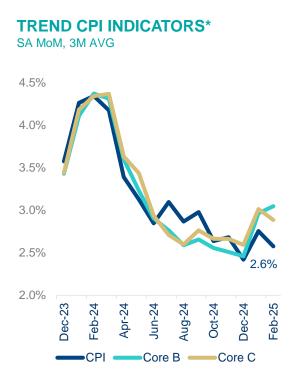


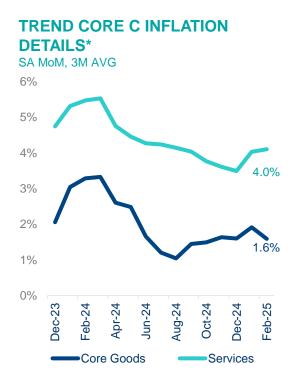




Source: TURKSTAT & Garanti BBVA Research.

Monthly inflation trend got closer to 2.6% in February (36% if annualized) with a more concerning decomposition of stickier items in services





CBRT SURVEY ONE-YEAR AHEAD INFLATION EXPECTATIONS, %

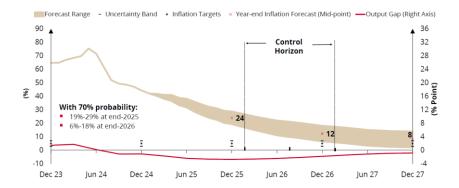


Source: TURKSTAT, CBRT & Garanti BBVA Research.

^{*} As released by TURKSTAT & CBRT

The CBRT revised its 2025 year-end inflation projection by 3pp to 24% with a range of 19-29%, by referring to the impact from non-control items

CBRT INFLATION PROJECTIONS (Y/Y)



CBRT IMPLIED ASSUMPTIONS

- Around 2.5% GDP growth in 2025
- 41-42 USDTRY by 2025 end
- Increased coordination with fiscal policy

CBRT INFLATION PROJECTIONS (Y/Y)

	2025
IR 2024-IV Year End Forecast (%)	21.0
IR 2024-IV Year End Forecast (Updated CPI Weights, %)	21.8
IR 2025-I Year End Forecast (%)	24.0
Forecast Revision as Compared to IR 2024-IV Period (% Point)	2.2
Sources of Forecast Revision (% Point)	
Food Price	+0.5
Administered Prices	+1.7
Sources of Forecast Revision (% Point) Food Price	

The OIS curve currently prices around 250bps cuts from the CBRT in both April and June, and 30% policy rate in December

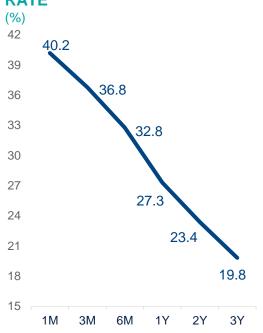








MARKET IMPLIED CBRT POLICY RATE

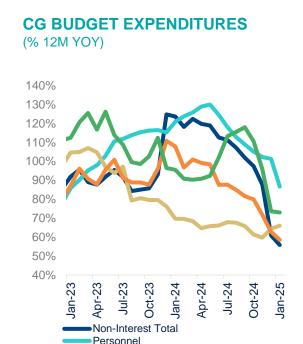


Source: CBRT & Garanti BBVA Research.

Fiscal policy stays expansionary with cash spending accelerating in early months of the year, signaling lack of fiscal support to disinflation at least until 2H25







Goods & Services Purchases

Current Transfers

Investment

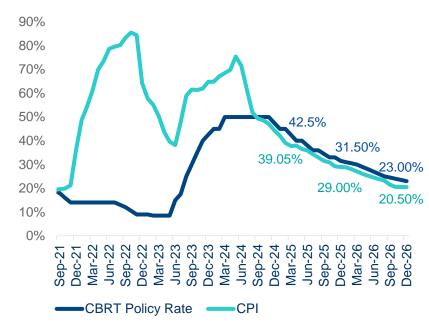


We fine-tune our baseline with higher growth in the short term (led by data) and stickier inflation outlook due to new shocks and revisions on lower real rates

BASELINE SCENARIO BACKGROUND

- External financial conditions are tighter (FED cutting rates slower) with both opportunities and uncertainties on Trump policies
- Despite more concerning inflation outlook, the CBRT communication becomes dovish (elimination of previous references on tight stance, softer negative output gap projections, explanation according to non-control items)
- Economic activity has started to recover faster and earlier than expected as of 4Q24. Political sensitivity remains on growth & employment outlook, adding support via differentiated credits for SMEs, social policies and increasing exposure from state banks
- We still assume non-primary cash fiscal savings of 1-1.5pp, which would keep 2025 GDP growth below 4%
- As long as inflation outlook remains challenging, we expect the CBRT to rely on a similary strong real appreciation to last year and credit growth caps for longer (may be tighter except for SMEs)

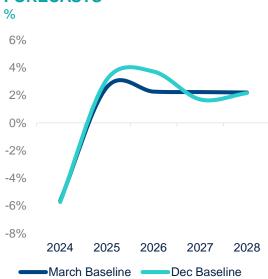
GARANTI BBVA CBRT FUNDING RATE & CPI EXPECTATIONS (%)



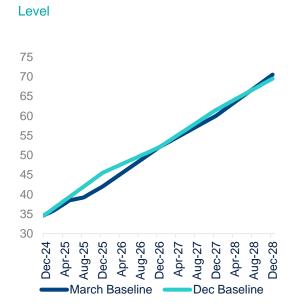
Source: TURKSTAT, CBRT & Garanti BBVA Research.

The CBRT might rely on a similarly strong real appreciation on average in the short term, which we expect to be eliminated in the following years

EX POST REAL POLICY RATE FORECASTS



USDTRY FORECASTS

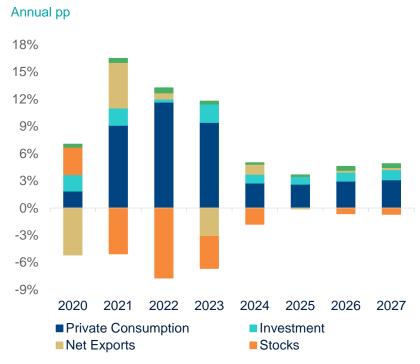


REER FORECASTS



We forecast private consumption and investment to have similar growth rates like last year in 2025, following the strong pick-up as of 4Q24

GDP GROWTH DECOMPOSITION FORECASTS



GDP GROWTH DECOMPOSITION FORECASTS

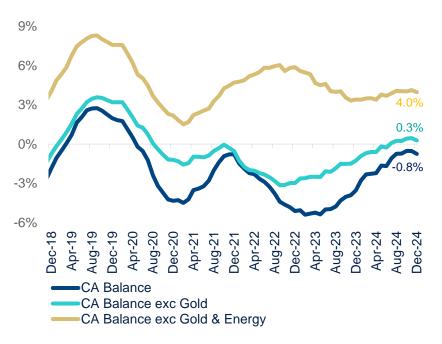
Annual pp, domestic demand including stocks



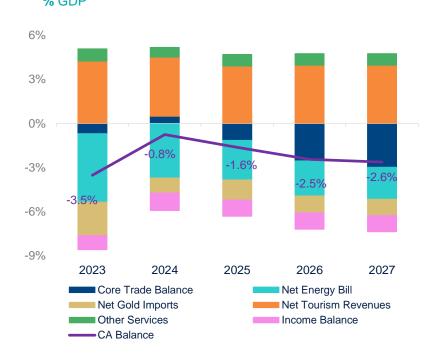
Source: Garanti BBVA Research

We expect current account deficit to GDP to worsen to 1.6% of GDP in 2025, led by higher domestic demand and stronger US dollar than previously expected





GARANTI BBVA CA FORECASTS % GDP



When an average of last two years' roll-over ratios are assumed, external financing need of this year seems to be financed easily

US\$BN											Baseline
ОЗФВИ	2015	2016	2017	2018	2019	2020	2021	2022	2023	2024	2025
External Financing Needs	58	82	99	75	44	82	58	90	87	59	87
Current Account Balance	-21	-22	-35	-15	15	-31	-6	-46	-40	-10	-25
Long-Term Credit Redemptions	31	54	56	54	52	45	44	35	39	39	52
Banks	11	34	37	37	31	26	26	23	22	25	35
Other	19	20	20	17	22	18	18	12	17	14	17
Government Eurobond	6	5	8	6	7	7	8	8	8	10	10
Total Financing Sources	46	82	91	64	50	50	81	102	85	60	97
Net FDI	14	11	8	9	6	4	6	9	5	5	5
Government Eurobond	3	6	10	8	11	9	10	11	11	11	11
Other Portfolio Inflows	-15	5	18	-5	-10	-12	-8	-23	2	7	10
Long-Term Credit Renewals	67	66	60	53	42	36	51	40	44	54	66
Government	2	2	2	2	1	1	2	3	3	3	3
Banks	38	37	37	28	23	21	24	17	25	35	45
Other	28	28	21	23	18	14	25	19	17	16	18
Short-Term Borrowing	-23	-7	4	-8	-4	3	-2	0	6	15	5
Trade Credits	-2	-2	7	-8	9	-2	5	1	5	-5	2
Net Deposits	-2	-1	-1	0	4	19	9	36	23	-14	3
Net Error and Omissions	3	5	-15	16	-10	-8	10	29	-11	-13	-5
Reserve Assets (Sources-Needs)	-12	1	-8	-10	6	-32	23	12	-2	0	10
Rollover Ratios (renewals/redemptions)											
Banks	332%	108%	101%	76%	74%	81%	94%	76%	115%	141%	128%
Other	143%	139%	105%	139%	85%	75%	136%	156%	97%	117%	107%

Garanti BBVA Baseline Scenario

	2024	2025	2026	2027	2028	2029	2030
GDP growth (avg)	3.2%	3.5%	4.0%	4.2%	4.2%	4.0%	4.0%
Unemployment Rate (avg)	8.7%	9.3%	10.0%	10.3%	10.5%	10.5%	10.5%
Inflation (avg)	58.5%	34.4%	24.0%	18.7%	16.7%	15.4%	15.2%
Inflation (eop)	44.4%	29.0%	20.5%	18.0%	16.0%	15.0%	15.0%
CBRT Cost of Funding (avg)	49.6%	37.9%	26.8%	21.3%	19.3%	18.1%	18.0%
CBRT Cost of Funding (eop)	47.5%	31.5%	23.0%	20.5%	18.5%	18.0%	18.0%
USDTRY (avg)	32.80	38.79	47.42	56.33	65.69	75.92	87.54
USDTRY (eop)	35.28	42.00	52.00	60.00	70.50	80.50	93.50
Current Account Balance (bn\$)	-10.0	-25.4	-40.2	-44.9	-45.3	-46.7	-48.2
Current Account Balance (% GDP)	-0.8%	-1.6%	-2.5%	-2.6%	-2.5%	-2.5%	-2.5%
Primary Balance (% GDP)	-1.9%	-0.4%	-0.2%	0.0%	0.1%	0.2%	0.3%
Fiscal Balance (% GDP)	-4.9%	-3.5%	-3.3%	-3.2%	-3.0%	-2.9%	-2.8%

Disclaimer

This document has been prepared by BBVA Research Department. It is provided for information purposes only and expresses data, opinions or estimations regarding the date of issue of the report, prepared by BBVA or obtained from or based on sources we consider to be reliable, and have not been independently verified by BBVA. Therefore, BBVA offers no warranty, either express or implicit, regarding its accuracy, integrity or correctness.

Any estimations this document may contain have been undertaken according to generally accepted methodologies and should be considered as forecasts or projections. Results obtained in the past, either positive or negative, are no guarantee of future performance.

This document and its contents are subject to changes without prior notice depending on variables such as the economic context or market fluctuations. BBVA is not responsible for updating these contents or for giving notice of such changes.

BBVA accepts no liability for any loss, direct or indirect, that may result from the use of this document or its contents.

This document and its contents do not constitute an offer, invitation or solicitation to purchase, divest or enter into any interest in financial assets or instruments. Neither shall this document nor its contents form the basis of any contract, commitment or decision of any kind.

With regard to investment in financial assets related to economic variables this document may cover, readers should be aware that under no circumstances should they base their investment decisions on the information contained in this document. Those persons or entities offering investment products to these potential investors are legally required to provide the information needed for them to take an appropriate investment decision.

The content of this document is protected by intellectual property laws. Reproduction, transformation, distribution, public communication, making available, extraction, reuse, forwarding or use of any nature by any means or process is prohibited, except in cases where it is legally permitted or expressly authorised by BBVA on its website www.bbvaresearch.com.

This report has been produced by:

Chief Economist

Seda Guler Mert sedagul@garantibbva.com.tr

Ali Batuhan Barlas
Principal Economist
AliBarl@garantibbva.com.tr

Umut Emre Demiray Economist UmutDemi@garantibbva.com.tr Yigit Engin Senior Economist YigitE@garantibbva.com.tr Deniz Ergun
Senior Economist
DenizErg@garantibbva.com.tr

Adem Ileri
Principal Economist
AdemII@garantibbva.com.tr

Berfin Kardaslar Economist berfinkard@garantibbva.com.tr Oguz Sen Economist Oguz Sen 3 @ garantibbva.com.tr Gul Yucel Senior Economist GulYu@garantibbva.com.tr



Türkiye Economic Outlook

Garanti BBVA Research

March 2025