

## Türkiye: Weekly Banking Tracker

Deniz Ergun
29 November 2024

- On the week of 22<sup>nd</sup> November, the weekly growth of FX-adjusted credits continued to accelerate for the 2<sup>nd</sup> week in a row from 0.4% to 0.6% due to strong weekly increase in consumer credits in the sector.
- Among the sub-segments of TL credits, acceleration in consumer credits was led by public banks' general purpose loans. This was followed by housing loans' increase which is mostly being led by private banks. Consumer credit card growth remained stable whereas it contracted in public banks (compared to sharp jump of previous week) vs acceleration in private banks. The overall trend in consumer credits continued to move up, however including credit cards it came down with this week's contraction in public banks.
- Weak growth in TL commercial credits continued with deceleration in both public and private banks. The 4w trend rate came down further to close to 0%.
- FC credit growth turned to only moderate positive rate. Including the parity impact, its trend rate is below 1%.
- Regarding deposits, TL deposits declined by TL 54.2bn. FC deposits fell by \$412mn. Hholds' gold deposits rose by \$2.5bn on price effects compared to corporates' outflows of \$2.2bn USD deposits on both USD and Euro accounts. Hholds' USD deposits fell also by \$412mn. Adjusted from price effects, the fall in FC deposits was strong with almost \$2bn on a weekly basis resulting in an overall decline of \$16bn year to date (\$23bn since end March) according to the CBRT. Deposit dollarization ratio rose to 35.8% due to a higher decline in TL deposits compared to FC deposits.
- The FC protected scheme (in US dollar terms) continued to fall by another \$905mn to \$35.7bn. The share of TL deposits excluding FC protected scheme in total deposits remained stable at 57.5%.
- Commercial credit interest rates rose by 284bps to 55.5%; and consumer rates fell only slightly by 18bps to 66.1%. Hence, spreads in commercial segment improved somewhat.
- As released by the CBRT, TL deposit rates rose by 7bps to 56.1%. The highest rate is in up to 3 months with 59.3%.
- The Non-Performing Loans (NPL) ratio of the sector remained at 1.8%. The ratio for consumer credit cards continued to rise further to 2.84%; and it remained at 3.6% for GPL and at 1.7% for commercial credits.





Figure 2. **Total Loans** (FX adjusted, weekly, 4-week moving average)

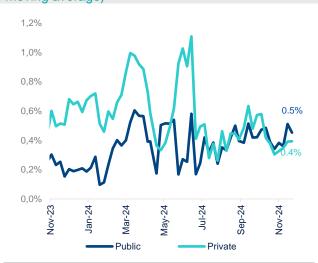




Figure 3. **Total Loans in Segments** (weekly, 4-week moving average)

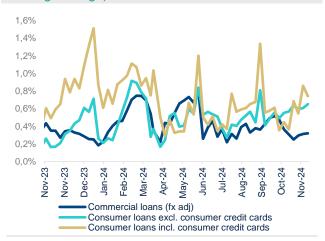


Figure 5. **Commercial Loans** (TL & USD, weekly, 4-week moving average

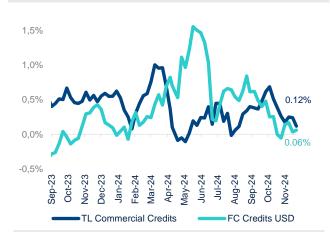


Figure 7. NPL Ratios in Commercial Credits (4w avg.%)



Figure 4. **Consumer Loans** (w/o personal credit cards, weekly, 4-week moving average)

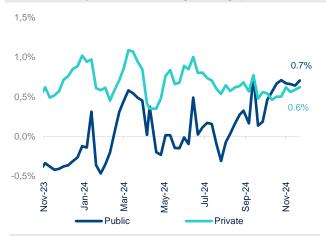


Figure 6. **TL Commercial Loans** (weekly, 4-week moving average)

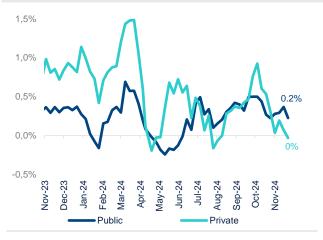
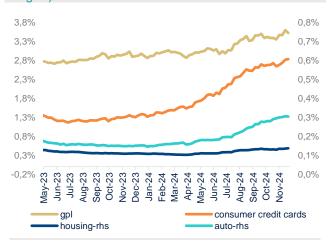
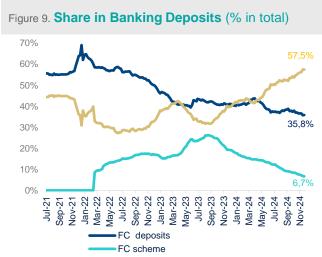


Figure 8. **NPL Ratios in Consumer Credits** (4w avg.%)







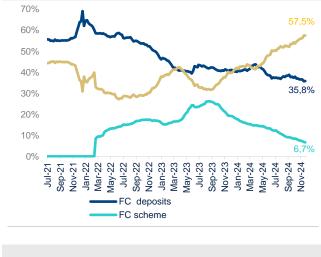


Figure 11. TL Interest Rates (%, flow, compound) 90% 80% 72 2% 70% 66.1% 60% 50% 55.5% 40% 30% 20% Jan-24 Feb-24 Mar-24 Apr-24 May-24 Oct-23 Nov-23 Jun-24 Jul-24 Aug-24 Oct-24 Nov-24 Consumer loan Consumer loan (overdraft included) Commercial loan Deposit Rate (inc. RR cost)

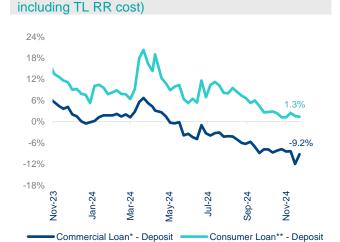
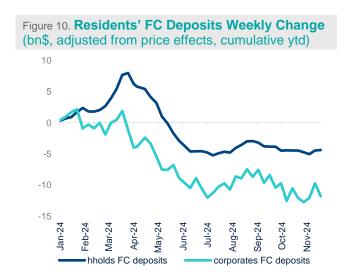


Figure 13. TL Interest Rate Spread (4w avg %, flow,



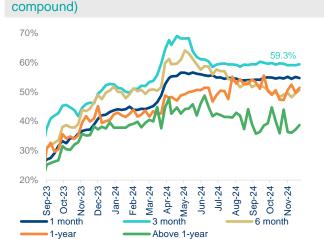
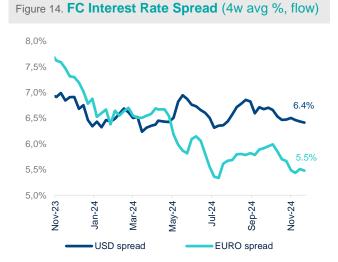


Figure 12. TL Deposit Interest Rates (%, flow,





excludes corporate overdraft account rates and corporate credit card rates. \*\* excludes other consumer overdraft account rates. The FX adj. credits are calculated using the revised methodology of the CBRT on the exchange rate adjustment Source: BRSA, CBRT and Garanti BBVA Research



## **DISCLAIMER**

This document has been prepared by BBVA Research Department. It is provided for information purposes only and expresses data, opinions or estimations regarding the date of issue of the report, prepared by BBVA or obtained from or based on sources we consider to be reliable, and have not been independently verified by BBVA. Therefore, BBVA offers no warranty, either express or implicit, regarding its accuracy, integrity or correctness.

Any estimations this document may contain have been undertaken according to generally accepted methodologies and should be considered as forecasts or projections. Results obtained in the past, either positive or negative, are no guarantee of future performance.

This document and its contents are subject to changes without prior notice depending on variables such as the economic context or market fluctuations. BBVA is not responsible for updating these contents or for giving notice of such changes.

BBVA accepts no liability for any loss, direct or indirect, that may result from the use of this document or its contents.

This document and its contents do not constitute an offer, invitation or solicitation to purchase, divest or enter into any interest in financial assets or instruments. Neither shall this document nor its contents form the basis of any contract, commitment or decision of any kind.

With regard to investment in financial assets related to economic variables this document may cover, readers should be aware that under no circumstances should they base their investment decisions on the information contained in this document. Those persons or entities offering investment products to these potential investors are legally required to provide the information needed for them to take an appropriate investment decision.

The content of this document is protected by intellectual property laws. Reproduction, transformation, distribution, public communication, making available, extraction, reuse, forwarding or use of any nature by any means or process is prohibited, except in cases where it is legally permitted or expressly authorised by BBVA.