

Türkiye: Weekly Banking Tracker

Deniz Ergun 6 September 2024

- The weekly growth of FX-adjusted credits continued to decelerate in the last week of August from 0.9% to 0.6% due to commercial credits in the sector and consumer credits of private banks. Total credits' 4 week average trend fell to 0.4%.
- Among the sub-segments of TL credits, TL commercial credits' weekly growth slowed down due to SME lending in the sector. Consumer credits decelerated in private banks with the decline in the weekly growth rate of housing and general purpose loans. Consumer credit cards' growth accelerated sharply due to public banks.
- FC credits' weekly growth was negative (the first time since June) led by the non-SME lending of private banks.
- In the case of deposits, TL deposits fell by TL 34.3bn due to the sharp fall in TL time deposits of corporates. FC deposits fell also by \$1.3bn with the decline in corporates' USD deposits by \$1.5bn. Adjusted from price effects, FC deposits fell by \$1.15bn on a weekly basis (\$1.2bn fall in corporates, \$60mn rise in hholds), resulting in an overall decline of \$11.6bn year to date (\$18.5bn since end March) according to the CBRT.
- The FC protected scheme (in US dollar terms) fell by another \$786mn to USD 47.3bn (closer to USD 49bn if adjusted by its original currency level). The share of TL deposits excluding FC protected scheme in total deposits rose to 52.5% from 52.4% previous week (vs. the CBRT's target of 50% in 2024).
- Commercial rates maintained a declining trend and fell by another 54bps to 56.5%. Fall in consumer rates continued as well with 86bps and declined to 69.5%, led by the general purpose loan and auto rates. Spreads on both consumer and commercial segments deteriorated.
- As released by the CBRT, TL deposit rates fell by 20bps to 55.3%. The highest rate remains to be in up to 3 months with 59.3%. Rates on more than 1-year has been volatile since 3 weeks and fell again sharply by 500bps to 39%
- The Non-Performing Loans (NPL) ratio of the sector kept its slow but steady upward trend to 1.71%. (1.47% public banks, 2.13% private banks).

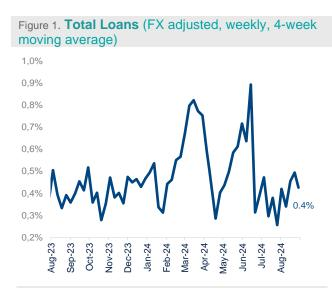




Figure 2. Total Loans (FX adjusted, weekly, 4-week



Figure 3. **Consumer Loans in Segments** (weekly, 4-week moving average)

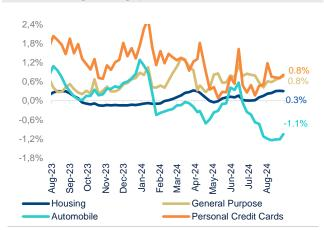


Figure 5. **Commercial Loans** (TL & USD, weekly, 4-week moving average)

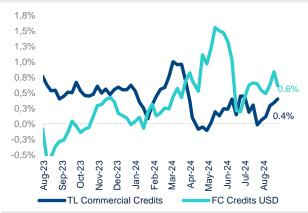
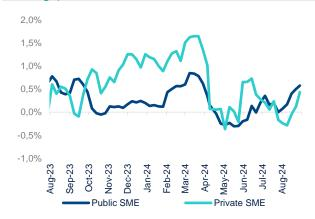
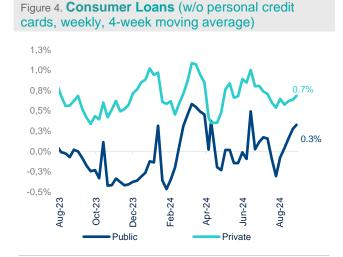


Figure 7. **TL SME Credits** (weekly, 4-week moving average)

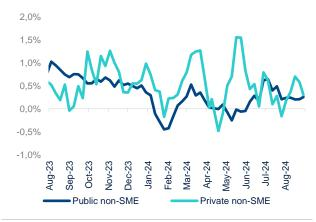














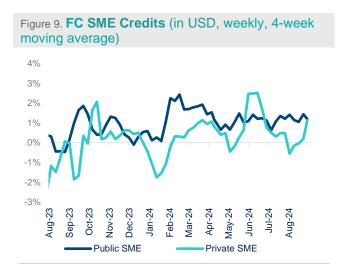


Figure 11. **Deposit Growth** (TL & FC in USD, weekly, 4-week moving average)

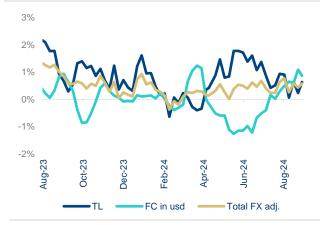


Figure 13. **FC Commercial Credit Interest Rates** (4w avg.%)



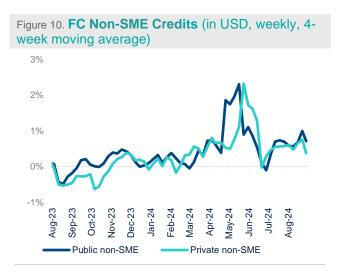
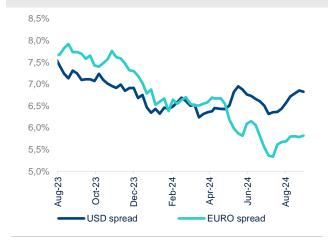






Figure 14. FC Interest Rate Spread (4w avg.%)





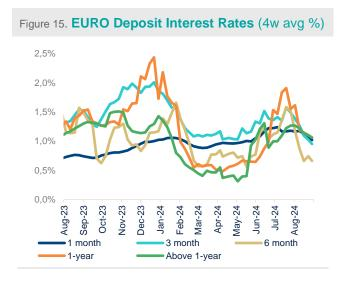
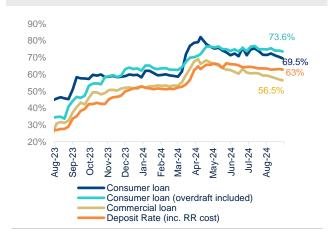


Figure 17. **TL Interest Rates** (%)



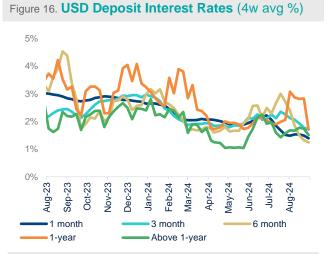








Figure 19. Consumer Interest Rates (%)

Figure 20. Interest Rate Spread (%, including TL RR cost)



* excludes corporate overdraft account rates and corporate credit card rates.
** excludes other consumer overdraft account rates.
* The FX adj. credits are calculated using the revised methodology of the CBRT on the exchange rate adjustment:
Source: BRSA, CBRT and Garanti BBVA Research



DISCLAIMER

This document has been prepared by BBVA Research Department. It is provided for information purposes only and expresses data, opinions or estimations regarding the date of issue of the report, prepared by BBVA or obtained from or based on sources we consider to be reliable, and have not been independently verified by BBVA. Therefore, BBVA offers no warranty, either express or implicit, regarding its accuracy, integrity or correctness.

Any estimations this document may contain have been undertaken according to generally accepted methodologies and should be considered as forecasts or projections. Results obtained in the past, either positive or negative, are no guarantee of future performance.

This document and its contents are subject to changes without prior notice depending on variables such as the economic context or market fluctuations. BBVA is not responsible for updating these contents or for giving notice of such changes.

BBVA accepts no liability for any loss, direct or indirect, that may result from the use of this document or its contents.

This document and its contents do not constitute an offer, invitation or solicitation to purchase, divest or enter into any interest in financial assets or instruments. Neither shall this document nor its contents form the basis of any contract, commitment or decision of any kind.

With regard to investment in financial assets related to economic variables this document may cover, readers should be aware that under no circumstances should they base their investment decisions on the information contained in this document. Those persons or entities offering investment products to these potential investors are legally required to provide the information needed for them to take an appropriate investment decision.

The content of this document is protected by intellectual property laws. Reproduction, transformation, distribution, public communication, making available, extraction, reuse, forwarding or use of any nature by any means or process is prohibited, except in cases where it is legally permitted or expressly authorised by BBVA.